College of Alameda

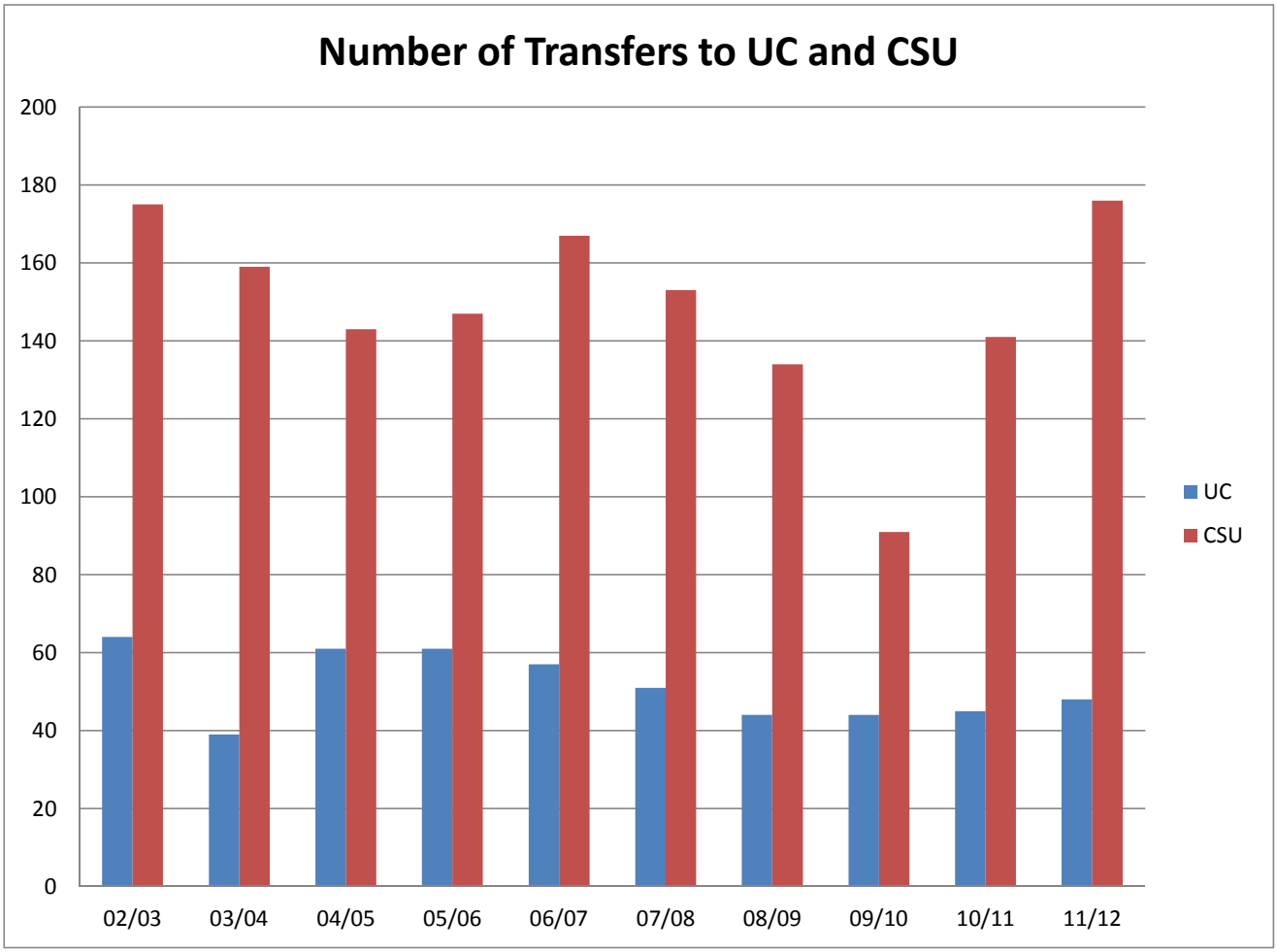

Number of Transfers to UC and CSU

System	02/03	03/04	04/05	05/06	06/07	07/08	08/09	09/10	10/11	11/12
UC	64	39	61	61	57	51	44	44	45	48
CSU	175	159	143	147	167	153	134	91	141	176
Total	239	198	204	208	224	204	178	135	186	224

Percentage Distribution of Transfers to UC and CSU

System	02/03	03/04	04/05	05/06	06/07	07/08	08/09	09/10	10/11	11/12
UC	27%	20%	30%	29%	25%	25%	25%	33%	24%	21%
CSU	73%	80%	70%	71%	75%	75%	75%	67%	76%	79%
Total	100%	100%	100%	100%	100%	100%	100%	100%	100%	100%

Berkeley City College

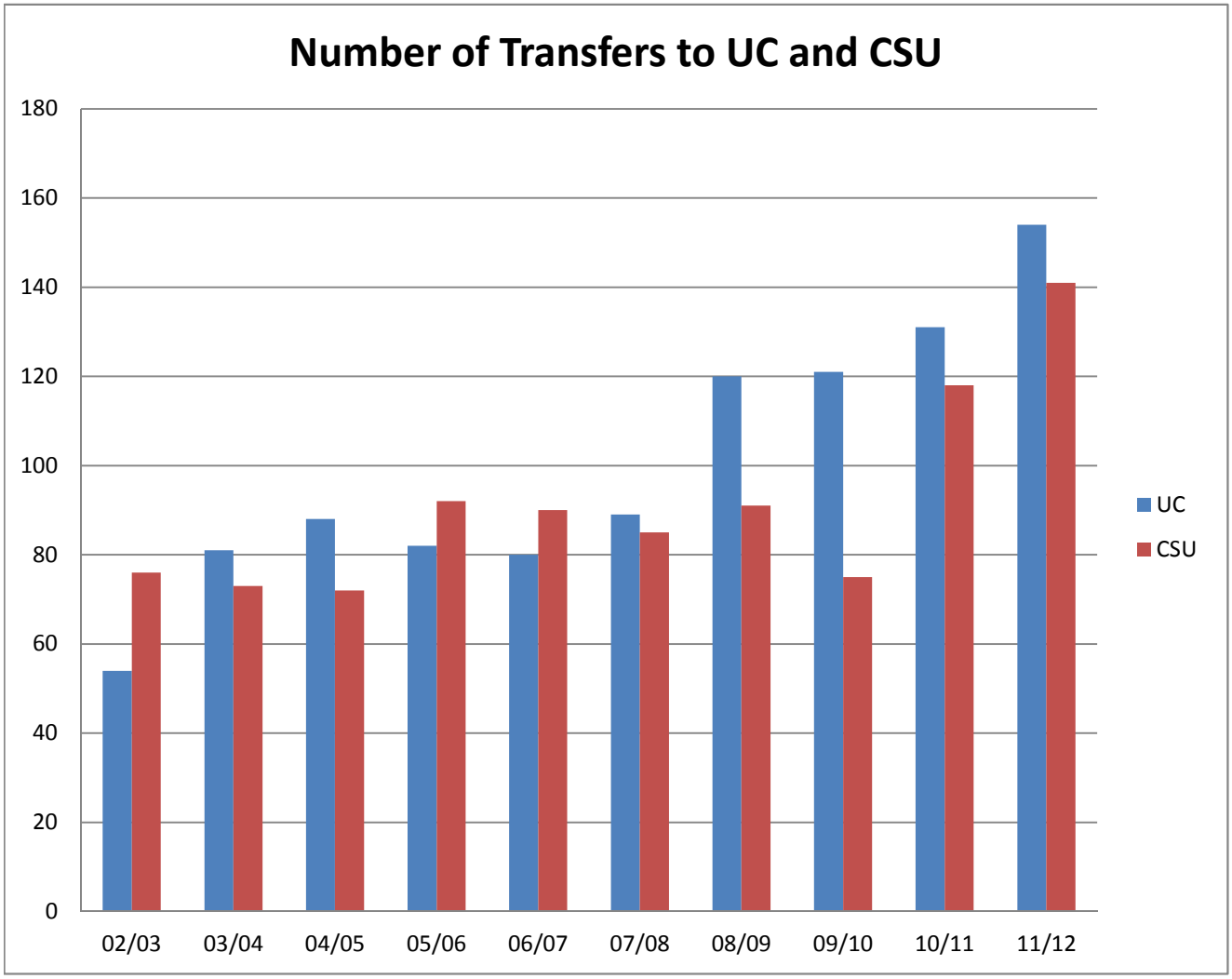

Number of Transfers to UC and CSU

System	02/03	03/04	04/05	05/06	06/07	07/08	08/09	09/10	10/11	11/12
UC	**54**	**81**	**88**	**82**	**80**	**89**	**120**	**121**	**131**	**154**
CSU	**76**	**73**	**72**	**92**	**90**	**85**	**91**	**75**	**118**	**141**
Total	**130**	**154**	**160**	**174**	**170**	**174**	**211**	**196**	249	295

Percentage Distribution of Transfers to UC and CSU

System	02/03	03/04	04/05	05/06	06/07	07/08	08/09	09/10	10/11	11/12
UC	**42%**	**53%**	**55%**	**47%**	**47%**	**51%**	**57%**	**62%**	**53%**	**52%**
CSU	**58%**	**47%**	**45%**	**53%**	**53%**	**49%**	**43%**	**38%**	**47%**	**48%**
Total	100%	100%	100%	100%	100%	100%	100%	100%	100%	100%

Laney College

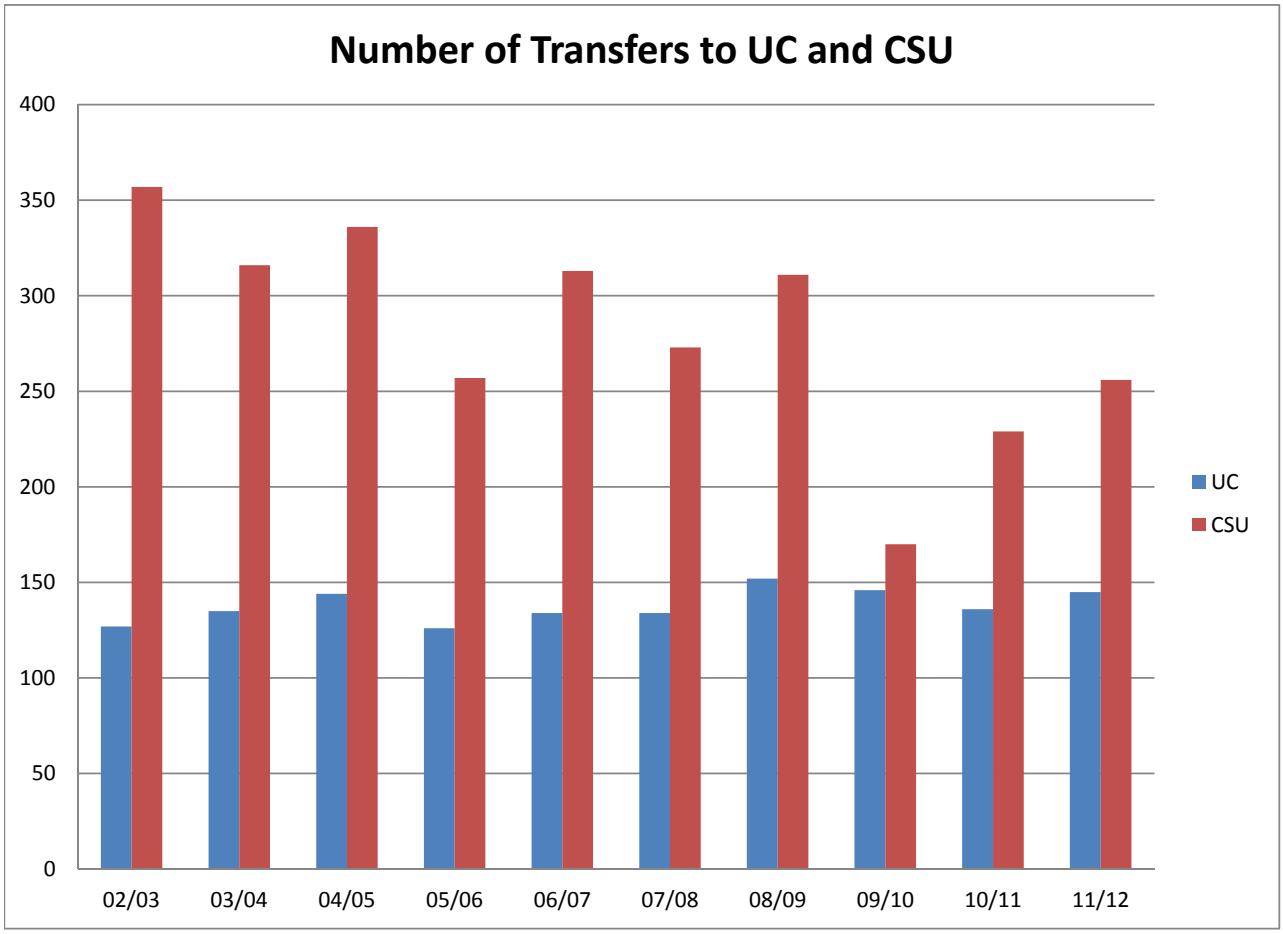

Number of Transfers to UC and CSU

System	02/03	03/04	04/05	05/06	06/07	07/08	08/09	09/10	10/11	11/12
UC	127	135	144	126	134	134	152	146	136	145
CSU	357	316	336	257	313	273	311	170	229	256
Total	484	451	480	383	447	407	463	316	365	401

Percentage Distribution of Transfers to UC and CSU

System	02/03	03/04	04/05	05/06	06/07	07/08	08/09	09/10	10/11	11/12
UC	26%	30%	30%	33%	30%	33%	33%	46%	37%	36%
CSU	74%	70%	70%	67%	70%	67%	67%	54%	63%	64%
Total	100%	100%	100%	100%	100%	100%	100%	100%	100%	100%

Merritt College

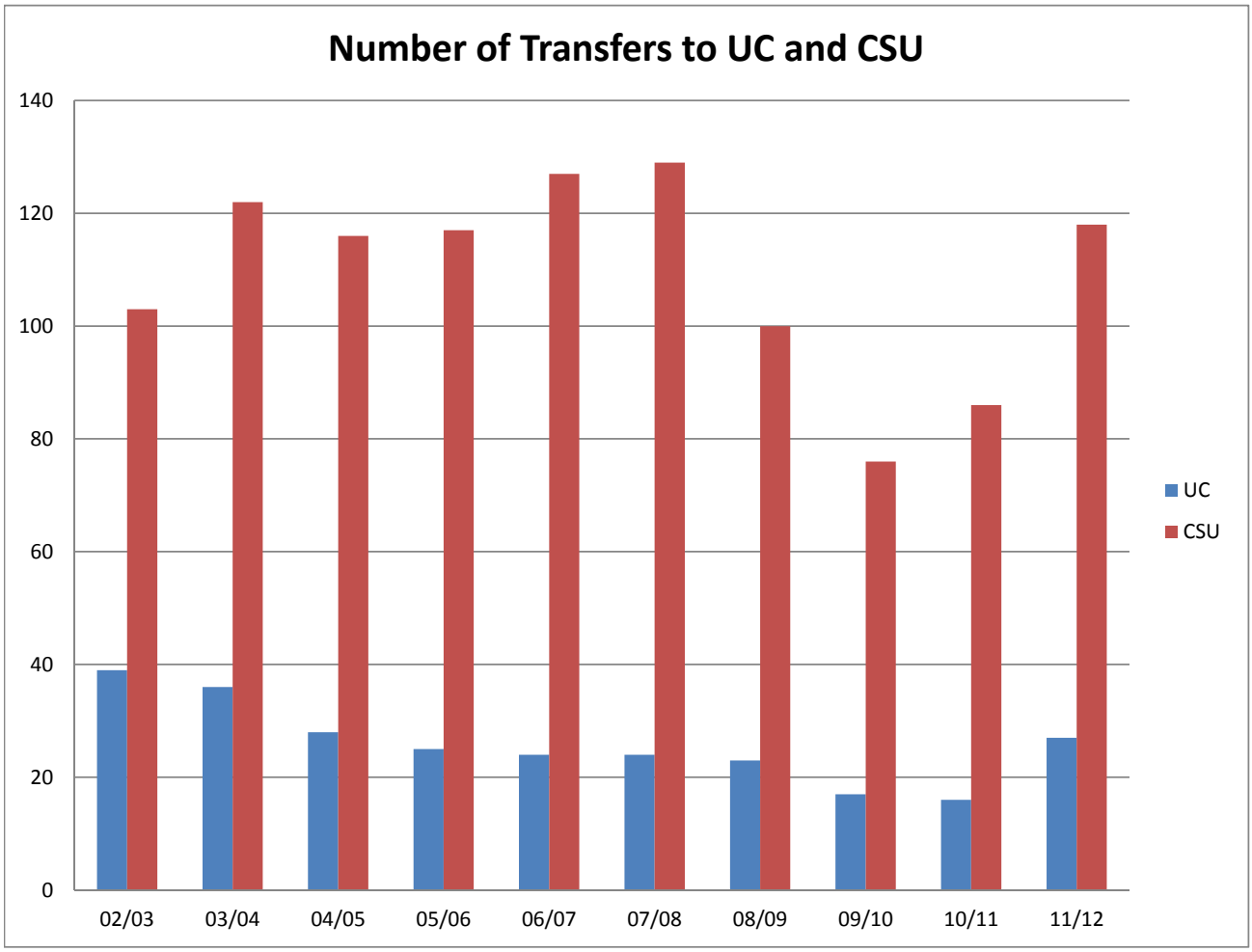

Number of Transfers to UC and CSU

System	02/03	03/04	04/05	05/06	06/07	07/08	08/09	09/10	10/11	11/12
UC	39	36	28	25	24	24	23	17	16	27
CSU	103	122	116	117	127	129	100	76	86	118
Total	142	158	144	142	151	153	123	93	102	145

Percentage Distribution of Transfers to UC and CSU

System	02/03	03/04	04/05	05/06	06/07	07/08	08/09	09/10	10/11	11/12
UC	27%	23%	19%	18%	16%	16%	19%	18%	16%	19%
CSU	73%	77%	81%	82%	84%	84%	81%	82%	84%	81%
Total	100%	100%	100%	100%	100%	100%	100%	100%	100%	100%

Peralta Community College District

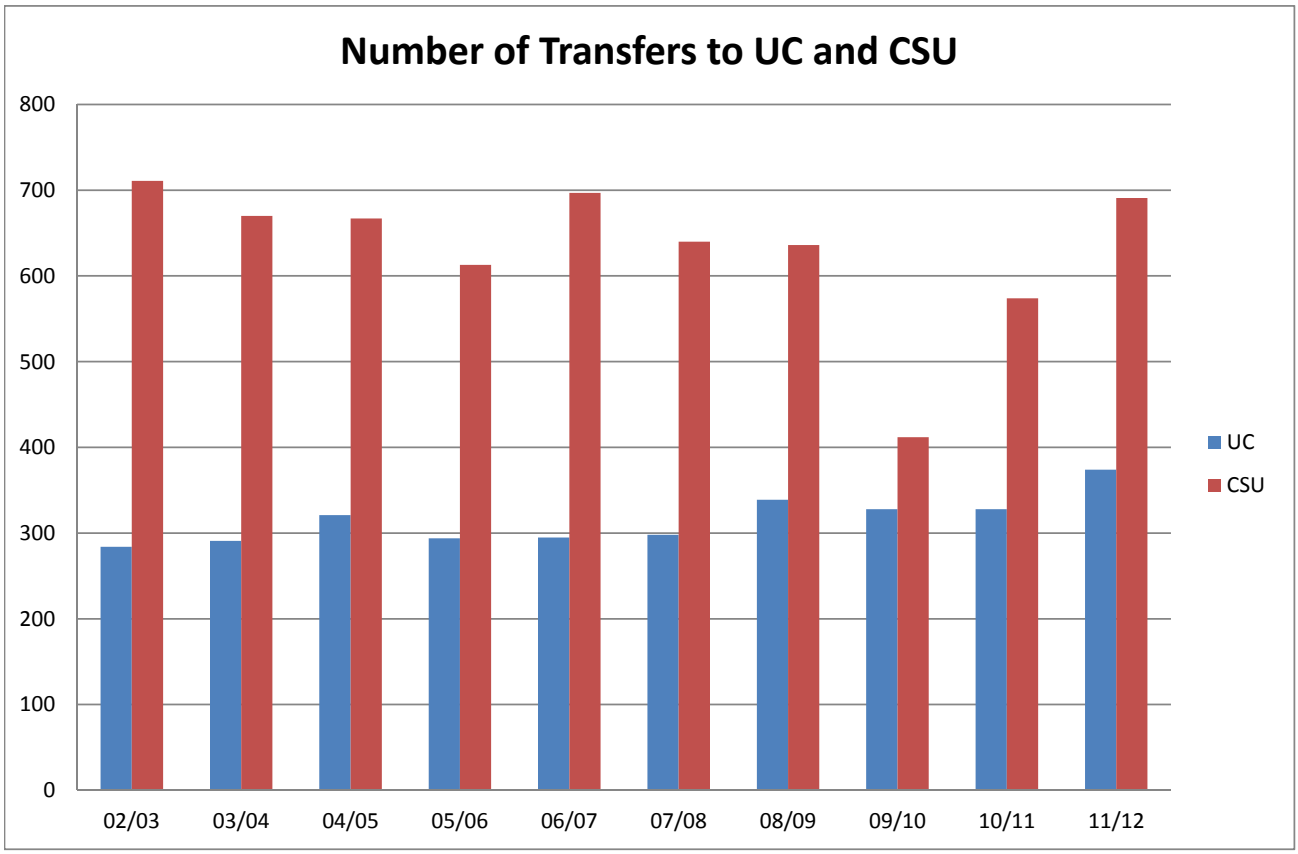

Number of Transfers to UC and CSU

System	02/03	03/04	04/05	05/06	06/07	07/08	08/09	09/10	10/11	11/12
UC	284	291	321	294	295	298	339	328	328	374
CSU	711	670	667	613	697	640	636	412	574	691
Total	995	961	988	907	992	938	975	740	902	1065

Percentage Distribution of Transfers to UC and CSU

System	02/03	03/04	04/05	05/06	06/07	07/08	08/09	09/10	10/11	11/12
UC	29%	30%	32%	32%	30%	32%	35%	44%	36%	35%
CSU	71%	70%	68%	68%	70%	68%	65%	56%	64%	65%
Total	100%	100%	100%	100%	100%	100%	100%	100%	100%	100%